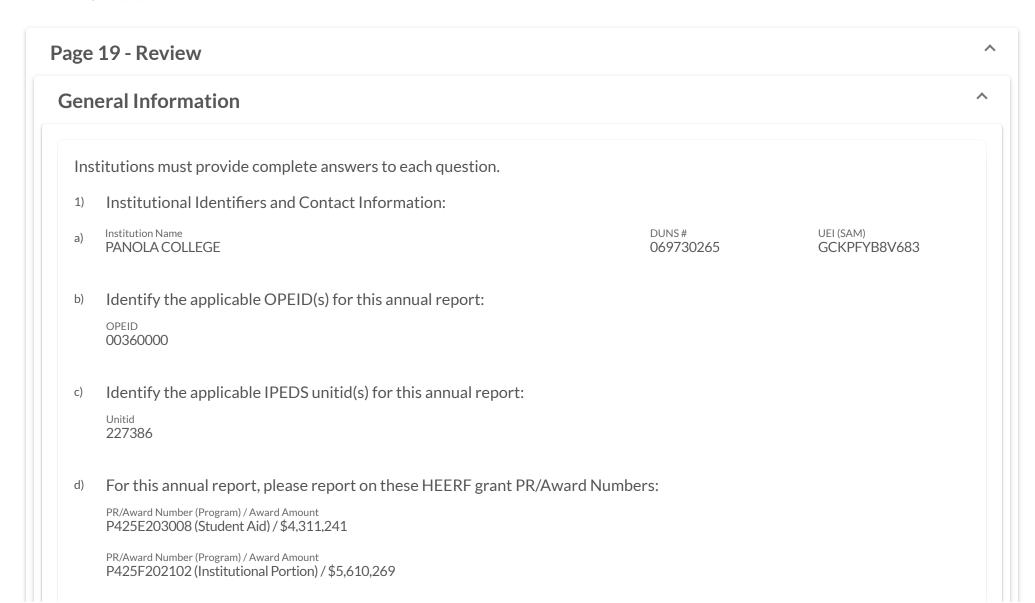
ESF / ESF Reporting / HEER - 069730265 - Year Three - Page 19 - Review

HEER

In Progress

Recipient Reporting Data Collection - Year Three

Last Modified: gkelley@panola.edu - 3/21/2023, 12:32:48 PM



PR/Award Number (Program) / Award Amount P425M200888 (Strengthening Institutions Program) / \$428,086

Did you expend all of your HEERF I, II, & III funds available prior to the end of the reporting period, making this your final annual report?



If your institution did not expend all available HEERF grant funds by the end of the reporting period, and will not have any HEERF expenditures to report after the current reporting period, please respond "YES" indicating that this will be your final annual report.

Websites

^

 \wedge

- 3) Reporting on institution websites:
- a) HEERF quarterly reporting webpage URL:

Quarterly Reporting URL https://www.panola.edu/about/fiscal-services/fiscal-service-reports

b) Student and Institutional Portion Reporting: Provide all active website URLs posted by your campus, or by the institution on behalf of your campus(es), as required by the public posting requirement from the May 13, 2021 notice in the Federal Register² for the student and institutional portion including any active URLs that provide archived information.³

Student and Institutional Portion URL https://www.panola.edu/about/fiscal-services/fiscal-service-reports

Student and Institutional Portion URL https://www.panola.edu/about/fiscal-services/fiscal-service-reports

²See https://www.federalregister.gov/d/2021-10196

³Include active landing/portal page(s) for quarterly reporting webpage(s). In addition, report any active quarterly reporting webpage(s) not referenced or linked from landing or portal pages including those that were published prior to quarterly reporting guidance (https://www2.ed.gov/about/offices/list/ope/heerfquarterlyreport2022.pdf)

How Aid Helped

4)	How has HEI	ERF helped	d your inst	titution a	and your stude	nts?			
a)		-			• .		programs (i.e., progr c-related factors	rams of study listed in our course	
Str	ongly disagree	Disagree	Neutral	Agree	Strongly agree	N/A	Unable to Determine		
b)	HEERF en	abled my ir	nstitution	to keep	student net pr	ices sin	nilar to pre-pandem	ic levels	
Str	ongly disagree	Disagree	Neutral	Agree	Strongly agree	N/A	Unable to Determine		
	t price refers to co g., Pell grants, scho				es and is calculated by	adding t	uition, fees, books, supplies,	and living costs and subtracting grant and/or scholarship o	aid
c)	HEERF en	abled my ir	nstitution	to keep	students enrol	led by	providing them with	electronic devices and Internet access	
Str	ongly disagree	Disagree	Neutral	Agree	Strongly agree	N/A	Unable to Determine		
d)		-		-	students enrol pport to studer		o were at risk of dro	pping out due to pandemic-related	
Str	ongly disagree	Disagree	Neutral	Agree	Strongly agree	N/A	Unable to Determine		
e)	HEERF en unemploy			-		mploye	ees, and contractors	at full salary levels who were at risk of	
Str	ongly disagree	Disagree	Neutral	Agree	Strongly agree	N/A	Unable to Determine		
f)	HEERF en	,	nstitution	to purch	nase COVID te	sts, hea	alth screening, and t	he healthcare needed to help students	
Str	ongly disagree	Disagree	Neutral	Agree	Strongly agree	N/A	Unable to Determine		

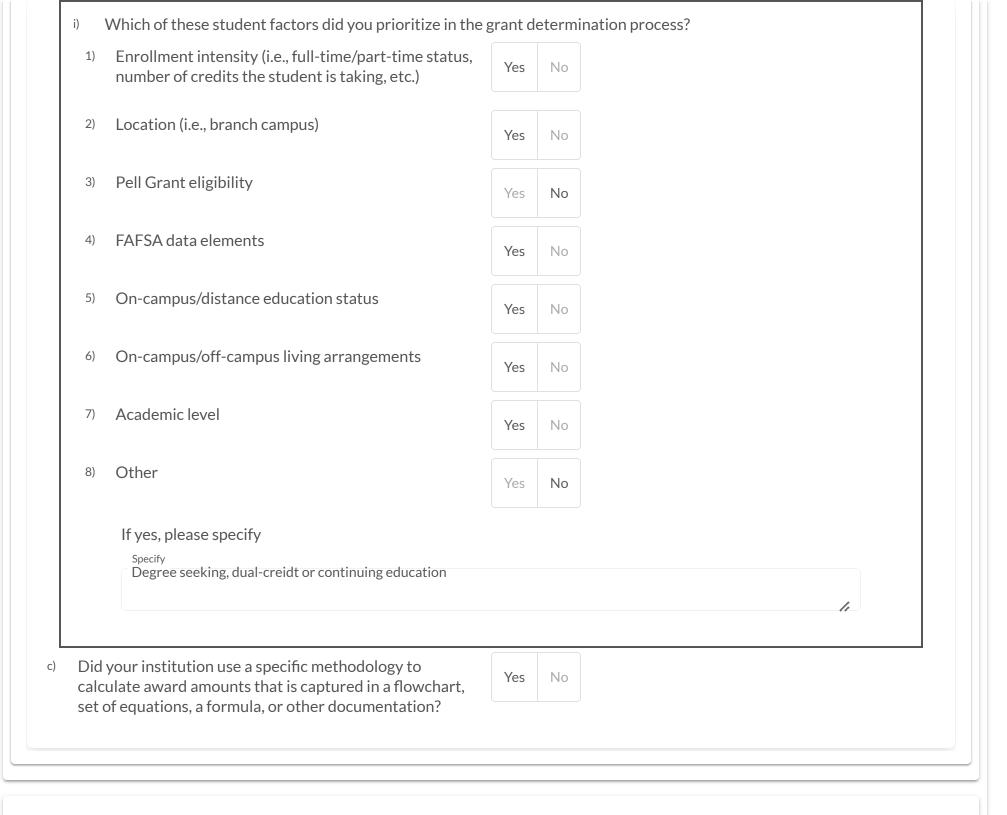
5) How did your institution determine which students received emergency financial aid grants to students and how much each student would receive? Please indicate if any of the following strategies were used at least once during the reporting period

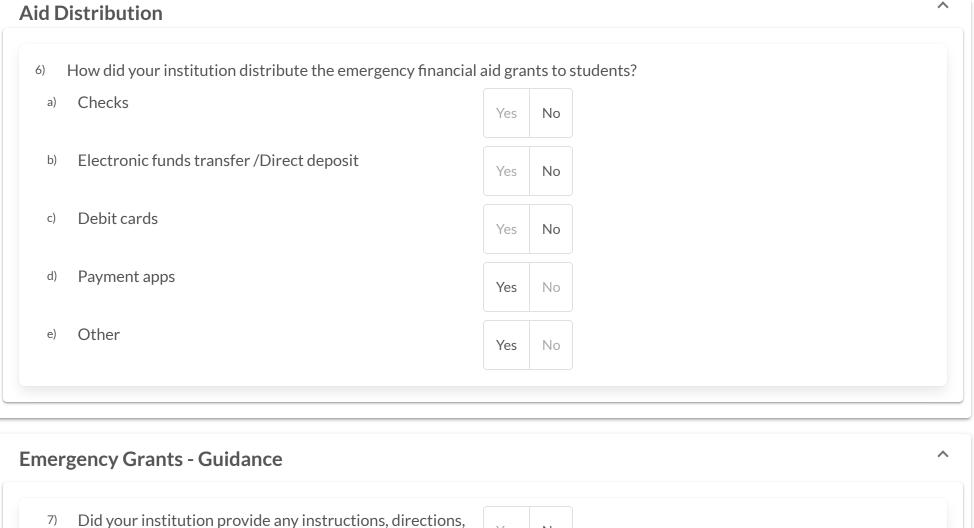
a) Did you ask students to apply for funds?

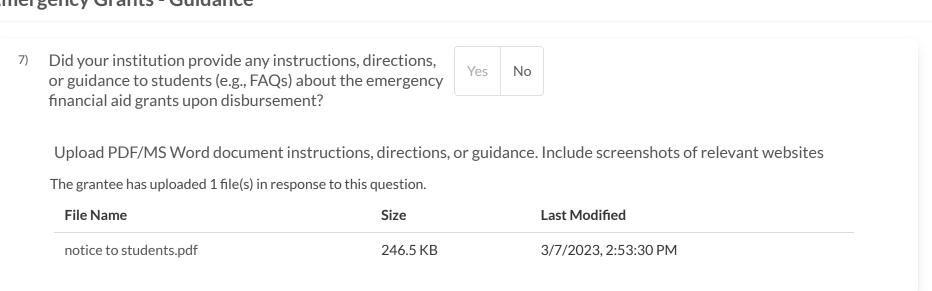
Yes No

b) Did you use any institutional administrative data (preexisting data that did not come from a HEERF-specific application form) in determining the amount of funds awarded to students?









- What percentage of students received emergency grants and how much did students receive in emergency grants by fund type and student type?
 - **Note:** Institutions must provide complete answers to each question.
- a) Complete the following table:

When IPEDS definitions apply (categories labeled with "(IPEDS categories)" in the form), use the same category for each student that is used to report to IPEDS. For the second and third annual HEERF reports (reporting on calendar years 2021 and 2022 in early 2022 and early 2023 respectively), if a student is not reported to IPEDS, for example because they are not enrolled for credit in courses that could lead to an award, then report that student under "Students not categorized in IPEDS." In the fourth, and fifth annual HEERF reports "Students not categorized in IPEDS" will no longer be an option in the form and institutions will need to track all of their students (regardless of if they would be included in IPEDS enrollment counts) and categorize them using the IPEDS classification methodology

Emergency Financial Aid Grants Awarded to Students: Report only disbursements related to Emergency Financial Aid Grants including using those grants to satisfy outstanding accounts. Any disbursements unrelated to Emergency Financial Aid Grants should not be included in the reported expenditures

	Undergraduate ₆ full-time ₈ Pell grant recipients ₉	Undergraduate ₆ full-time ₈ Non- Pell grant recipients ₁₀	Undergraduate ₆ part-time Pell grant recipients	Undergraduate ₆ part-time Non- Pell grant recipients	Graduate full-time recipients	Graduate part-time recipients	Other ₇	Total
Number of Students How many students were enrolled? (unduplicated count for the reporting period)	Number 798	Number 674	Number 349	Number 1,839	Number O	Number O	Number O	Total 3,660
Number of HEERF Student Recipients – Emergency Grants to Students (unduplicated) How many		Number O	Number O	Number O	Number O	Number O	Number O	Total O

	Undergraduate ₆ full-time ₈ Pell grant recipients ₉	Undergraduate ₆ full-time ₈ Non- Pell grant recipients ₁₀	Undergraduate ₆ part-time Pell grant recipients	Undergraduate ₆ part-time Non- Pell grant recipients	Graduate full-time recipients	Graduate part-time recipients	Other ₇	Total
students received HEERF emergency financial aid grants? (unduplicated across all HEERF sections)								
HEERF (a)(1) Student Aid Portion Amount Disbursed What was the amount disbursed directly to students as Emergency Financial Aid Grants?	Amount \$0.00	Amount \$ 0.00	Amount \$ 0.00	Amount \$ 0.00	Amount \$ 0.00	Amount \$ 0.00	Amount \$ 0.00	Total \$0.00
HEERF (a)(1) Student Aid Portion Amount Disbursed What was the amount of Emergency Financial Aid Grants		Amount \$ 0.00	Amount \$0.00	Amount \$ 0.00	Amount \$ 0.00	Amount \$ 0.00	Amount \$ 0.00	Total \$0.00

	Undergraduate ₆ full-time ₈ Pell grant recipients ₉	Undergraduate ₆ full-time ₈ Non- Pell grant recipients ₁₀	Undergraduate ₆ part-time Pell grant recipients	Undergraduate ₆ part-time Non- Pell grant recipients	Graduate full-time recipients	Graduate part-time recipients	Other ₇	Total
applied to satisfy student's outstanding account balance upon receiving affirmative written consent from students to do so? If funds were not used for this purpose, report \$0. Include only amounts that benefited students who directly received Emergency Financial Aid Grants.								
HEERF (a)(1) Institutional Portion Amount Disbursed What was the amount disbursed	Amount \$ 0.00	Amount \$0.00	Amount \$ 0.00	Amount \$ 0.00	Amount \$ 0.00	Amount \$ 0.00	Amount \$ 0.00	Total \$0.00

	Undergraduate ₆ full-time ₈ Pell grant recipients ₉	Undergraduate ₆ full-time ₈ Non- Pell grant recipients ₁₀	Undergraduate ₆ part-time Pell grant recipients	Undergraduate ₆ part-time Non- Pell grant recipients	Graduate full-time recipients	Graduate part-time recipients	Other ₇	Total
directly to students as Emergency Financial Aid Grants?								
HEERF (a)(1) Institutional Portion Amount Disbursed What was the amount of Emergency Financial Aid Grants applied to satisfy student's outstanding account balances upon receiving affirmative written consent from students to do so? If funds were not used for this purpose, report \$0. Include only		Amount \$ 0.00	Amount \$ 0.00	Amount \$ 0.00	Amount \$ 0.00	Amount \$ 0.00	Amount \$ 0.00	Total \$0.00

	Undergraduate ₆ full-time ₈ Pell grant recipients ₉	Undergraduate ₆ full-time ₈ Non- Pell grant recipients ₁₀	Undergraduate ₆ part-time Pell grant recipients	Undergraduate ₆ part-time Non- Pell grant recipients	Graduate full-time recipients	Graduate part-time recipients	Other ₇	Total
amounts that								
benefited								
students who								
directly								
received								
Emergency								
Financial Aid								
Grants.								
If funds were used								
to discharge								
account balances as								
lost revenue using								
institutional funds								
without affirmative								
written consent, do								
not report here, report in 9b as								
unpaid student								
accounts receivable								
or other student								
account debts.								

⁶For students in both undergraduate and graduate categories, classify as a graduate student.

⁷Students that are not considered undergraduate or graduate students, for example, non-credit students.

 $^{^8}$ For students who had multiple enrollment intensities, classify as full-time.

⁹Designate the student as a Pell grant recipient if the student was a Pell grant recipient at any time within the applicable reporting period.

¹⁰Includes non-FAFSA filers.

8) What percentage of students received emergency grants and how much did students receive in emergency grants by fund type and student type?

Note: Institutions must provide complete answers to each question.

a) Complete the following table:

When IPEDS definitions apply (categories labeled with "(IPEDS categories)" in the form), use the same category for each student that is used to report to IPEDS. For the second and third annual HEERF reports (reporting on calendar years 2021 and 2022 in early 2022 and early 2023 respectively), if a student is not reported to IPEDS, for example because they are not enrolled for credit in courses that could lead to an award, then report that student under "Students not categorized in IPEDS." In the fourth, and fifth annual HEERF reports "Students not categorized in IPEDS" will no longer be an option in the form and institutions will need to track all of their students (regardless of if they would be included in IPEDS enrollment counts) and categorize them using the IPEDS classification methodology

Emergency Financial Aid Grants Awarded to Students: Report only disbursements related to Emergency Financial Aid Grants including using those grants to satisfy outstanding accounts. Any disbursements unrelated to Emergency Financial Aid Grants should not be included in the reported expenditures

	Undergraduate ₆ full-time ₈ Pell grant recipients ₉	Undergraduate ₆ full-time ₈ Non- Pell grant recipients ₁₀	Undergraduate ₆ part-time Pell grant recipients	Undergraduate ₆ part-time Non- Pell grant recipients	Graduate full-time recipients	Graduate part-time recipients	Other ₇	Total
HEERF (a)(2) Amount Disbursed (HBCUs, TCCUs, MSIs, and SIP) What was the amount disbursed directly to students as Emergency Financial Aid Grants? If funds were not used for this purpose, report \$0.	Amount \$ 0.00	Amount \$ 0.00	Amount \$ 0.00	Amount \$ 0.00	Amount \$ 0.00	Amount \$ 0.00	Amount \$ 0.00	Total \$0.00
HEERF (a)(2) Amount Disbursed (HBCUs, TCCUs, MSIs, and	Amount \$ 0.00	Amount \$0.00	Amount \$0.00	Amount \$0.00	Amount \$ 0.00	Amount \$ 0.00	Amount \$ 0.00	Total \$0.00

	Undergraduate ₆ full-time ₈ Pell grant recipients ₉	Undergraduate ₆ full-time ₈ Non- Pell grant recipients ₁₀	Undergraduate ₆ part-time Pell grant recipients	Undergraduate ₆ part-time Non- Pell grant recipients	Graduate full-time recipients	Graduate part-time recipients	Other ₇	Total
SIP)								
What was the								
amount of								
Emergency								
Financial Aid								
Grants applied								
to satisfy								
student's								
outstanding								
account								
balances upon								
receiving								
affirmative								
written consent								
from students								
to do so? If								
funds were not								
used for this								
purpose, report								
\$0. Include only								
amounts that								
benefited								
students who								
directly								
received								
Emergency								
Financial Aid								
Grants.								
If funds were used to								
discharge account								
balances as lost								
revenue using								

	Undergraduate ₆ full-time ₈ Pell grant recipients ₉	Undergraduate ₆ full-time ₈ Non- Pell grant recipients ₁₀	Undergraduate ₆ part-time Pell grant recipients	Undergraduate ₆ part-time Non- Pell grant recipients	Graduate full-time recipients	Graduate part-time recipients	Other ₇	Total
institutional funds								
without affirmative								
written consent, do not								
report here, report in								
9b as unpaid student								
accounts receivable or								
other student account								
debts.								

⁶For students in both undergraduate and graduate categories, classify as a graduate student.

Emergency Grants - Min/Max, Calculated Totals, and Averages

8) What percentage of students received emergency grants and how much did students receive in emergency grants by fund type and student type?

Note: Institutions must provide complete answers to each question.

a) Complete the following table:

When IPEDS definitions apply (categories labeled with "(IPEDS categories)" in the form), use the same category for each student that is used to report to IPEDS. For the second and third annual HEERF reports (reporting on calendar years 2021 and 2022 in early 2022 and early 2023 respectively), if a student is not reported to IPEDS, for example because they are not enrolled for credit in courses that could lead to an award, then report that student under "Students not categorized in IPEDS." In the third, fourth, and fifth annual HEERF reports "Students not categorized in IPEDS" will no longer be an option in the form and institutions will need to track all of their students (regardless of if they would be included in IPEDS enrollment counts) and categorize them using the IPEDS classification methodology

⁷Students that are not considered undergraduate or graduate students, for example, non-credit students.

 $^{^8}$ For students who had multiple enrollment intensities, classify as full-time.

⁹Designate the student as a Pell grant recipient if the student was a Pell grant recipient at any time within the applicable reporting period.

¹⁰Includes non-FAFSA filers.

¹³Do NOT include funds from the Institutional Resilience and Expanded Postsecondary Opportunity (IREPO) funds as part of this annual performance report.

Emergency Financial Aid Grants Awarded to Students: Report only disbursements related to Emergency Financial Aid Grants including using those grants to satisfy outstanding accounts. Any disbursements unrelated to Emergency Financial Aid Grants should not be included in the reported expenditures

	Undergraduate ₆ full-time ₈ Pell grant recipients ₉	Undergraduate ₆ full-time ₈ Non- Pell grant recipients ₁₀	Undergraduate ₆ part-time Pell grant recipients	Undergraduate ₆ part-time Non- Pell grant recipients	Graduate full-time recipients	Graduate part-time recipients	Other ₇	Total
Minimum and maximum award Minimum (non- zero amount) combined (combined across HEERF funds) amount awarded to any one student who received any HEERF funds.	Amount \$ 0.00	Amount \$ 0.00	Amount \$ 0.00	Amount \$ 0.00	Amount \$ 0.00	Amount \$ 0.00	Amount \$ 0.00	Overal
Minimum and maximum award Maximum combined (combined across HEERF funds) amount awarded to any one student who received any HEERF funds.	Amount \$ 0.00	Amount \$ 0.00	Amount \$ 0.00	Amount \$ 0.00	Amount \$ 0.00	Amount \$ 0.00	Amount \$ 0.00	Overall \$0.00
HEERF Amount of Grants Disbursed What was the	Amount \$0.00	Amount \$0.00	Amount \$0.00	Amount \$0.00	Amount \$0.00	Amount \$0.00	Amount \$0.00	Total \$0.00

	Undergraduate ₆ full-time ₈ Pell grant recipients ₉	Undergraduate ₆ full-time ₈ Non- Pell grant recipients ₁₀	Undergraduate ₆ part-time Pell grant recipients	Undergraduate ₆ part-time Non- Pell grant recipients	Graduate full-time recipients	Graduate part-time recipients	Other ₇	Total
amount of grants disbursed to students through all HEERF funds?								
Average HEERF Amount Awarded Among students who received HEERF emergency financial aid grants, what was the average award amount per student?	A	Amount	Amount	Amount	A	A	A	Total \$0.00

⁶For students in both undergraduate and graduate categories, classify as a graduate student.

⁷Students that are not considered undergraduate or graduate students, for example, non-credit students.

⁸For students who had multiple enrollment intensities, classify as full-time.

⁹Designate the student as a Pell grant recipient if the student was a Pell grant recipient at any time within the applicable reporting period.

¹⁰Includes non-FAFSA filers.

What percentage of students received emergency grants and how much did students receive in emergency grants by fund type and student type?

Note: Institutions must provide complete answers to each question.

b) Among the students enrolled in your institution, how many were NOT Title IV eligible throughout their enrollment during the reporting period?

Enrolled Students Not Eligible 2.124

Based on the Department's Final Regulations issued on May 14, 2021 (86 FR 26608, available at https://www.federalregister.gov/d/2021-10190), students are not required to be eligible for Title IV student financial aid in order to receive HEERF emergency financial aid grants. Title IV eligibility for this question is based on the number of students for whom the institution has received an Institutional Student Information Record (ISIR) plus the number of students who completed any alternative form developed by the institution. In reporting these data, students should be classified as Title IV eligible if they were determined to be Title IV eligible at any point during the reporting period.

- The percentage of students enrolled in your institution who were NOT Title IV eligible throughout their enrollment during the reporting period is

 Percentage of Enrolled Students Not Eligible
 58.03%
- c) Among students who received emergency financial aid grants, how many were NOT Title IV eligible throughout their enrollment during the reporting period?

 Students Not Eligible Who Received Grants
 0
 - i) The percentage of students who received emergency financial aid grants who were not Title IV eligible throughout their enrollment during the reporting period is

 Percentage of Students Not Eligible Who Received Grants
 0.00%

Emergency Grants - Race/Ethnicity

^

What percentage of students received emergency grants and how much did students receive in emergency grants by fund type and student type?

Note: Institutions must provide complete answers to each question.

d) What number of students were enrolled, what number received emergency grants, and how much grant aid did the students receive by IPEDS race/ethnicity categories?

Race/Ethnicity (IPEDS categories)	Enrolled student count (unduplicated)	Number of students who received at least one Emergency Financial Aid Grant (unduplicated)	What was the total amount of Emergency Financial Aid Grants disbursed to students through all HEERF funds?	Average HEERF Amount Awarded
American Indian or Alaska Native	Count 13	Number O	Amount \$ 0.00	۸ ـ ـ ـ ـ ـ ـ ـ ـ ـ ـ ـ ـ ـ
Asian	Count 35	Number O	Amount \$ 0.00	۸ ـــ ـ ـ ـ ـ ـ ـ ـ ـ ـ ـ ـ ـ ـ ـ ـ ـ ـ
Black or African American	Count 719	Number O	Amount \$ 0.00	۸ ـ ـ ـ ـ ـ ـ ـ ـ ـ ـ ـ ـ ـ
Hispanic/Latino	Count 676	Number O	Amount \$ 0.00	۸ ـــ ـ ـ ـ ـ ـ ـ ـ ـ ـ ـ ـ ـ ـ ـ ـ ـ ـ
Native Hawaiian or Other Pacific Islander	Count O	Number O	Amount \$ 0.00	Amount
White	Count 2,082	Number O	Amount \$ 0.00	Amount
Two or more races	Count 100	Number O	Amount \$ 0.00	Amount
Race/ethnicity unknown	Count 0	Number O	Amount \$ 0.00	Amount

Nonresident alien	Count 35	Number O	Amount \$ 0.00	Amount
Students not categorized in IPEDS	Count O	Number O	Amount \$ 0.00	Amount

Emergency Grants - Gender and Age

What percentage of students received emergency grants and how much did students receive in emergency grants by fund type and student type?

Note: Institutions must provide complete answers to each question.

e) What number of students were enrolled, what number received emergency grants, and how much grant aid did the students receive by IPEDS gender categories?

Gender/Age (IPEDS categories)	Enrolled student count (unduplicated)	Number of students who received at least one Emergency Financial Aid Grant (unduplicated)	What was the total amount of grants disbursed to students through all HEERF funds?	Average HEERF Amount Awarded
Men	Count 1,218	Number O	Amount \$ 0.00	Amount
Women	Count 2,442	Number O	Amount \$ 0.00	Amount
Students not categorized in IPEDS	Count O	Number O	Amount \$ 0.00	Amount

e) What number of students were enrolled, what number received emergency grants, and how much grant aid did the students receive by IPEDS gender categories?

Gender/Age (IPEDS categories)	Enrolled student count (unduplicated)	Number of students who received at least one Emergency Financial Aid Grant (unduplicated)	What was the total amount of grants disbursed to students through all HEERF funds?	Average HEERF Amount Awarded
-------------------------------	---------------------------------------	---	--	---------------------------------

f) What number of students were enrolled, what number received emergency grants and how much grant aid did the students receive by IPEDS age categories?

Institutions should follow IPEDS Fall enrollment guidelines (https://nces.ed.gov/ipeds/use-the-data/survey-components/8/fall-enrollment) for when to capture a student's age. For example, institutions operating on a traditional academic year calendar (semester, trimester, quarter, or 4-1-4) report Fall enrollment as of the institution's official fall reporting date or October 15. Institutions operating on a calendar that differs by program or that enrolls students on a continuous basis (referred to as program reporters) report Fall enrollment as students enrolled any time during the period August 1 and October 31.

Ages 25 and older	Count 785	Number O	Amount \$0.00	A
Ages 24 and younger	Count 2,875	Number O	Amount \$ 0.00	A
Age not available in administrative records (e.g., IPEDS, FAFSA, etc.)	Count O	Number O	Amount \$ 0.00	Λ

Institutional Expenditures

- 9) Institutional expenditures
- a) Provide the total amount of HEERF funds expended during the reporting period on each of the following categories:

Providing additional Emergency Financial Aid Grants to students.

Amount in (a)(1) institutional dollars \$0.00	Amount in (a)(2) dollars, if applicable \$0.00	Amount in (a)(3) dollars, if applicable \$0.00	
Explanatory Notes N/A			
			11
Using Emergency Financial Aid forgiveness, room, board, tuitio	Grants to cover student outstanding acon, or fees.	count balances for costs such as debt	
Amount in (a)(1) institutional dollars \$0.00	Amount in (a)(2) dollars, if applicable \$0.00	Amount in (a)(3) dollars, if applicable \$0.00	
Explanatory Notes N/A			
			h
ndirect cost recovery/facilities	and administrative costs charged on the	e grants.	
Amount in (a)(1) institutional dollars 5 0.00	Amount in (a)(2) dollars, if applicable \$ 0.00	Amount in (a)(3) dollars, if applicable \$ 0.00	
Explanatory Notes			
			h
	<u> </u>	ents, such as laptops or tablets, or coveri	ng
the added cost of technology fe			
Amount in (a)(1) institutional dollars \$\\$610,114.00	Amount in (a)(2) dollars, if applicable \$ 0.00	Amount in (a)(3) dollars, if applicable \$0.00	
Explanatory Notes N/A			

Providing or subsidizing the costs of high-speed internet to students or faculty to transition to an online environment.

Amount in (a)(1) institutional dollars $$0.00$	Amount in (a)(2) dollars, if applicable $\$0.00$	Amount in (a)(3) dollars, if applicable $\$0.00$	
Explanatory Notes N/A			
			h
room; subsidizing housing costs to red	due to dormitory closures or decisions to duce housing density; paying for hotels o ving travel expenses for students who ne erruptions.	or other off-campus housing for	
Amount in (a)(1) institutional dollars $$0.00$	Amount in (a)(2) dollars, if applicable \$ 0.00	Amount in (a)(3) dollars, if applicable $$0.00$	
Explanatory Notes N/A			
IVA			11
Subsidizing food service to reduce de food service operations to accommod	nsity in eating facilities, to provide pre-p late social distancing.	ackaged meals, or to add hours to	
Amount in (a)(1) institutional dollars $$0.00$	Amount in (a)(2) dollars, if applicable \$ 0.00	Amount in (a)(3) dollars, if applicable $$0.00$	
Explanatory Notes N/A			
			h
Costs related to operating additional instructors and increasing campus ho	class sections to enable social distancing	g, such as those for hiring more	

instructors and increasing campus hours of operations.

Amount in (a)(1) institutional dollars \$0.00

Amount in (a)(2) dollars, if applicable \$0.00

Amount in (a)(3) dollars, if applicable \$0.00

Explanatory Notes N/A		
IVA		
at received funds under the HEERF (a)(2) pay expend them on the acquisition of real paymencing any renovations, construction, epartment.	(P.L. 117-103), signed into law by President Biden on Ma programs (ALN 84.425J; T84.425K; 84.425L; 84.425M). property, renovations, or construction related to preventin or real property projects supported by HEERF (a)(2) grant	arch 15, 2022, expanded the allowable uses of funds for IHEs. Specifically, IHEs that received HEERF (a)(2) grant funds nong, preparing for, and responding to the coronavirus. Before funds, grantees must receive approval for the project from the
:lude in explanatory notes, title(s) of const	ruction, renovation, and real property projects.	
mount in (a)(2) dollars, if applicable 0.00		
omputers) to reduce the numl rovide time for disinfection be	per of students sharing equipment or supetween uses.	
nount in (a)(1) institutional dollars 0.00	Amount in (a)(2) dollars, if applicable \$ 0.00	Amount in (a)(3) dollars, if applicable \$ 0.00
Explanatory Notes N/A		
urchasing faculty and staff tra aining in addition to their reg	nining in online instruction; or paying adduular job responsibilities.	ditional funds to staff who are providing
nount in (a)(1) institutional dollars 0.00	Amount in (a)(2) dollars, if applicable $$0.00$	Amount in (a)(3) dollars, if applicable \$ 0.00
Explanatory Notes N/A		

Purchasing, leasing, or renting additional equipment or software to enable distance learning, or upgrading campus wi-fi access or extending open networks to parking lots or public spaces, etc.

Amount in (a)(1) institutional dollars \$ 16,187.00	Amount in (a)(2) dollars, if applicable \$ 0.00	Amount in (a)(3) dollars, if applicable \$ 0.00	
Explanatory Notes N/A			1.
guidelines.		avirus in accordance with public health were not evidence-based, describe those activities in the	
Amount in (a)(1) institutional dollars $\$ 0.00$	Amount in (a)(2) dollars, if applicable \$ 0.00	Amount in (a)(3) dollars, if applicable \$ 0.00	
Explanatory Notes N/A			h
	nt of a family member or independent st	unity to receive a financial aid adjustme udent, or other circumstances, describe	
Amount in (a)(1) institutional dollars $\$0.00$	Amount in (a)(2) dollars, if applicable $$0.00$	Amount in (a)(3) dollars, if applicable $$0.00$	
Explanatory Notes N/A			li.
Replacing lost revenue from all s Please see the Department's HEERF Lost Reverses		ding what may be appropriately included in an estimate	of lost
Amount in (a)(1) institutional dollars $\$0.00$	Amount in (a)(2) dollars, if applicable \$74,376.00	Amount in (a)(3) dollars, if applicable \$0.00	

Explanatory Notes Year one SIP (a)(2) grant not reported in 2020. CARES Act statutes exempted reporting requirements for grants less the \$150K. However, we elect to report here to account for the entire \$428,086 SIP (a)(2) award. This lost revenue is associated with college store and summer camp lost revenue. 11 Other Uses of (a)(1) Institutional Portion funds. Amount in (a)(1) institutional dollars \$536.640.00 **Explanatory Notes** Costs incurred for additional campus safety and operations. Other uses of (a)(2) or (a)(3) funds, if applicable. Amount in (a)(2) dollars, if applicable Amount in (a)(3) dollars, if applicable \$56,956.00 \$0.00 **Explanatory Notes** Costs to provide free jumpstart programs at no costs to students. Annual Institutional Expenditures for each Program Amount in (a)(1) institutional dollars Amount in (a)(2) dollars, if applicable Amount in (a)(3) dollars, if applicable \$1,162,941.00 \$131,332.00 \$0.00 Total of Institutional Annual Expenditures Amount in all institutional dollars \$1,294,273.00

Lost Revenue

b) Estimate how much of the lost revenue reported above came from revenue lost from each of the following sources: These categories are the categories described in Question 3 of the HEERF Lost Revenue FAQs (March 19, 2021, available at https://www2.ed.gov/about/offices/list/ope/heerflostrevenuefaqs.pdf).

Academic Resources

Estimated Amount \$ 0.00

Unpaid student accounts receivable or other student account debts (including tuition, fees, and institutional charges)

Estimated Amount \$ 0.00

Room and board

Estimated Amount \$ 0.00

Enrollment declines, including reduced tuition, fees, and institutional charges

Estimated Amount \$ 0.00

Supported research

Estimated Amount \$ 0.00

Summer terms and camps

Estimated Amount \$ 28,087.00

Auxiliary services sources

Estimated Amount \$46,289.00

Cancelled ancillary events

Estimated Amount \$ 0.00

Disruption of food service

Estimated Amount \$ 0.00

Dormitory services

Estimated Amount \$ 0.00

Childcare services

Estimated Amount \$ 0.00

Use of facilities or venues, including external events such as weddings, receptions, or conferences (other than facilities associated with sectarian instruction or religious

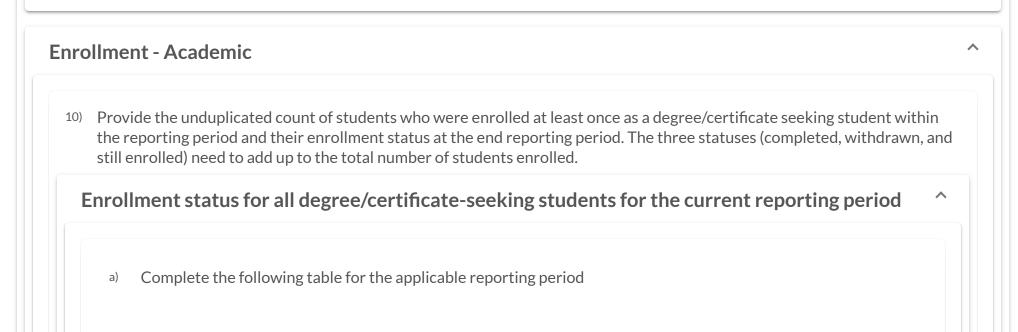
Estimated Amount \$ 0.00

worship)

Bookstore revenue

Estimated Amount \$ 0.00

Parking revenue	Lease revenue	Royalties	Other operating revenue
Estimated Amount 5 0.00	Estimated Amount \$ 0.00	Estimated Amount \$ 0.00	Estimated Amount \$ 0.00
Fotal (a)(1) lost revenue Funds	Total (a)(2) lost revenue funds	Total (a)(3) lost revenue funds	TOTAL LOST REVENUE HEERF
\$ 0.00	\$74,376.00	\$0.00	\$74,376.00
			Estimated amounts need to sum to amounts reported in 9a
	er operating revenue" reported a	bove:	
Brief description N/A			
			//



	Number of degree/certificate seeking students	Number of degree/certificate seeking students who completed a program at your institution during the reporting period	Number of degree/certificate seeking students who did not complete during the reporting period but were still enrolled at your institution (i.e., last enrollment record at the end of the reporting period is not a withdraw record)	Number of degree/certificate seeking students who did not complete and withdrew from your institution (i.e., no completion record during the reporting period and the last enrollment record at the end of the reporting period is a withdraw record)	
Academic level UNDERGRADUATE STUDENTS For students in both undergraduate and graduate categories, classify as a graduate student	Number 3,660	Number 499	Number 2,238	Number 923	
Academic level GRADUATE STUDENTS For students in both undergraduate and graduate categories, classify as a graduate student	Number O	Number 0	Number O	Number O	
Pell grant status (undergraduates only) PELL GRANT RECIPIENTS Designate the student as a Pell grant recipient if the student was a Pell grant recipient at any time within the applicable reporting period	Number 1,147	Number 194	Number 738	Number 215	
Pell grant status (undergraduates only) NON-PELL GRANT RECIPIENTS Designate the student as a Pell grant recipient if the	Number 2,513	Number 305	Number 1,500	Number 708	

student was a Pell grant recipient at any time within the applicable reporting period				
Enrollment intensity PART-TIME For students who had multiple enrollment intensities, classify as full-time	Number	Number	Number	Number
	2,188	235	1,259	694
Enrollment intensity FULL-TIME For students who had multiple enrollment intensities, classify as full-time	Number	Number	Number	Number
	1,472	264	979	229

Enrollment - Race

10) Provide the unduplicated count of students who were enrolled at least once as a degree/certificate seeking student within the reporting period and their enrollment status at the end reporting period. The three statuses (completed, withdrawn, and still enrolled) need to add up to the total number of students enrolled.

Enrollment status for all degree/certificate-seeking students for the current reporting period

a) Complete the following table for the applicable reporting period

	Number of degree/certificate seeking students	Number of degree/certificate seeking students who completed a program at your institution during the reporting period	Number of degree/certificate seeking students who did not complete during the reporting period but were still enrolled at your institution (i.e., last enrollment record at the end of the reporting period is not a withdraw record)	Number of degree/certificate seeking students who did not complete and withdrew from your institution (i.e., no completion record during the reporting period and the last enrollment record at the end of the reporting period is a withdraw record)
Race/ethnicity (IPEDS categories) AMERICAN INDIAN OR ALASKA NATIVE	Number	Number	Number	Number
	13	2	9	2
Race/ethnicity (IPEDS categories) ASIAN	Number	Number	Number	Number
	35	2	20	13
Race/ethnicity (IPEDS categories) BLACK OR AFRICAN AMERICAN	Number	Number	Number	Number
	719	78	398	243
Race/ethnicity (IPEDS categories) HISPANIC/LATINO	Number	Number	Number	Number
	676	75	453	148
Race/ethnicity (IPEDS categories) NATIVE HAWAIIAN OR OTHER PACIFIC ISLANDER	Number	Number	Number	Number
	O	O	O	O
Race/ethnicity (IPEDS categories) WHITE	Number	Number	Number	Number
	2,082	321	1,275	486

Race/ethnicity (IPEDS categories) TWO OR MORE RACES	Number	Number	Number	Number
	100	15	60	25
Race/ethnicity (IPEDS categories) RACE/ETHNICITY UNKNOWN	Number	Number	Number	Number
	O	O	O	O
Race/ethnicity (IPEDS categories) NONRESIDENT ALIEN	Number	Number	Number	Number
	35	6	23	6

Enrollment - Gender/Age

10) Provide the unduplicated count of students who were enrolled at least once as a degree/certificate seeking student within the reporting period and their enrollment status at the end reporting period. The three statuses (completed, withdrawn, and still enrolled) need to add up to the total number of students enrolled.

Enrollment status for all degree/certificate-seeking students for the current reporting period

a) Complete the following table for the applicable reporting period

	Number of degree/certificate seeking students	Number of degree/certificate seeking students who completed a program at your institution during the reporting period	Number of degree/certificate seeking students who did not complete during the reporting period but were still enrolled at your institution (i.e., last enrollment record at the end of the reporting period is not a withdraw record)	Number of degree/certificate seeking students who did not complete and withdrew from your institution (i.e., no completion record during the reporting period and the last enrollment record at the end of the reporting period is a withdraw record)
Gender (IPEDS categories) WOMEN	Number	Number	Number	Number
	2,442	326	1,487	629
Gender (IPEDS categories) MEN	Number	Number	Number	Number
	1,218	173	751	294
Age (IPEDS categories) AGES 25 AND OLDER	Number	Number	Number	Number
	785	141	441	203
Age (IPEDS categories) AGES 24 AND YOUNGER	Number	Number	Number	Number
	2,875	358	1,797	720
Age (IPEDS categories) AGE NOT AVAILABLE IN ADMINISTRATIVE RECORDS (E.G., IPEDS, FAFSA, ETC.)	Number	Number	Number	Number
	O	O	O	O

FTE Positions

Provide the number of full-time equivalent (FTE) positions as of the listed reporting dates by IPEDS categories. (The number of FTE positions includes all staff regardless of whether the position is funded by Federal, State, local, or other funds—including instructional and non-instructional staff and contractors—and equals the sum of the number of full-time positions plus the full-time equivalent of the number of part-time positions).

Instructional Staff

An occupational category that is comprised of staff who are either: 1) Primarily Instruction or 2) Instruction combined with research and/or public service. The intent of the Instructional Staff category is to include all individuals whose primary occupation includes instruction at the institution.

Full-time equivalent (FTE) positions as of November 1, 2022

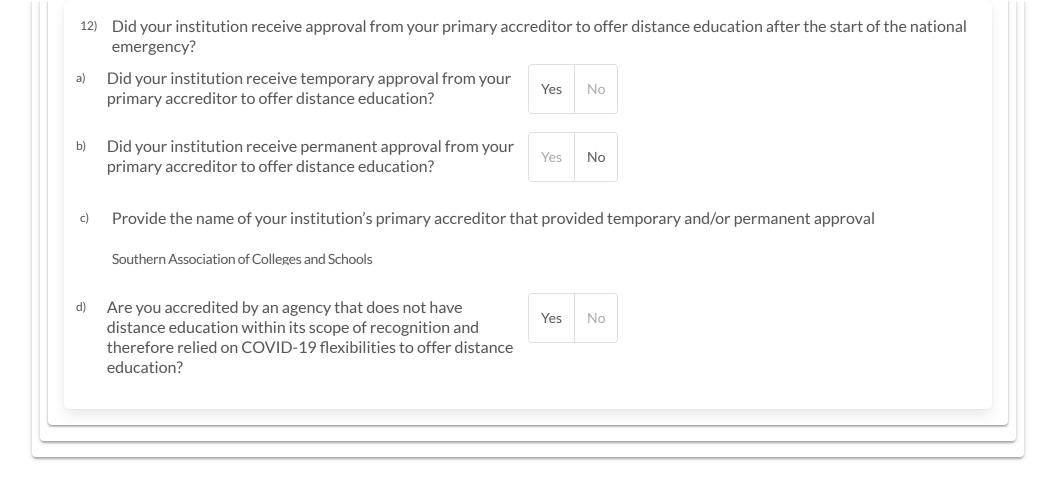
111

Non-Instructional Staff

Full-time equivalent (FTE) positions as of November 1, 2022

89

Accreditor Approval



Website Policies | API Documentation | Glossary | About the Data | Grantee Help | Data Download

ED.gov