

BUDGET FISCAL YEAR 2006-2007

amended August 20, 2007

PANOLA COLLEGE

TABLE OF CONTENTS2006-2007 BUDGET

| BUDGET & BUDGET COMPARISON (ALL FUNDS) | 1 |
|--|-------|
| CURRENT UNRESTRICTED FUNDS REVENUES AND EXPENDITURES | |
| Budget & Budget Comparison | 2 |
| Graph - Revenue by Major Function | 3 |
| Graph - Expenditures by Major Function | 4 |
| Graph - Expenditures by Major Object | 5 |
| Expenditure Functional Budget | 6-8 |
| Expenditure Object Budget | 9-12 |
| AUXILIARY FUND | |
| Budget & Budget Comparison | 13 |
| Expenditure Object Budget | 14 |
| CURRENT RESTRICTED FUND BUDGET | 15-16 |
| UNEXPENDED PLANT FUND BUDGET | 17 |
| CONSTRUCTION FUND BUDGET | 18 |

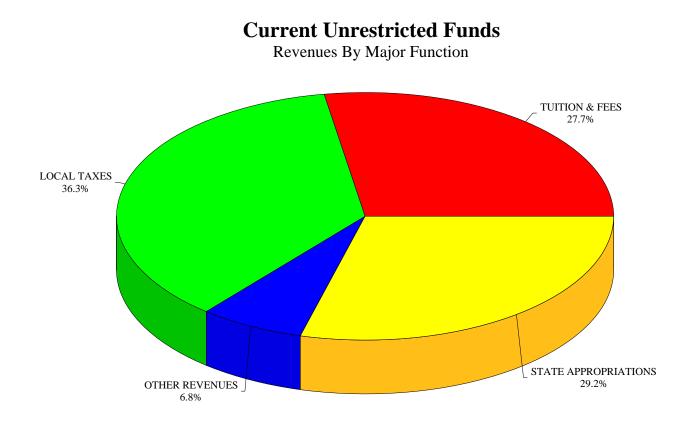
PANOLA COLLEGE BUDGET AND BUDGET COMPARISON ALL FUNDS COMBINED 2006-07 AND 2005-06

| | 2006-07 BUDGET | 2005-06 BUDGET |
|---|---|--|
| REVENUES AND OTHER SOURCES | BUDGEI | BUDGET |
| TUITION AND FEES | \$3,122,795 | \$2,915,000 |
| LOCAL TAXES | 4,100,050 | 3,382,370 |
| STATE APPROPRIATIONS | 3,294,704 | 3,294,704 |
| STATE GRANTS | 221,445 | 187,126 |
| FEDERAL GRANTS | 2,200,008 | 2,257,598 |
| INTEREST/OTHER INCOME | 1,049,345 | 734,596 |
| AUXILIARY INCOME | 1,533,000 | 1,497,000 |
| BOND PROCEEDS | | |
| USE OF CASH RESERVES | 114,025 | 374,516 |
| TOTAL REVENUES | \$15,635,372 | \$14,642,910 |
| EXPENDITURES UNRESTRICTED FUND EXPENDITURES AUXILIARY FUND EXPENDITURES RESTRICTED FUND EXPENDITURES CONSTRUCTION FUND EXPENDITURES TOTAL EXPENDITURES | \$10,046,870 1,790,696 2,759,461 675,000 \$15,272,027 | \$9,542,666 1,763,973 2,748,901 400,000 \$14,455,540 |
| OTHER SOURCES AND USES | | |
| TRANSFERS IN: | | |
| UNRESTRICTED FUND | \$909,049 | \$716,520 |
| UNEXPENDED PLANT FUND | 537,370 | 593,886 |
| UNEXPENDED PLANT FUND - LIBRARY | 363,345 | 187,370 |
| TRANSFERS OUT: | | |
| UNRESTRICTED FUND | (909,049) | (716,520) |
| UNEXPENDED PLANT FUND | (537,370) | (593,886) |
| TOTAL OTHER SOURCES AND (USES) | \$363,345 | \$187,370 |

PANOLA COLLEGE CURRENT UNRESTRICTED FUND REVENUE & EXPENDITURES 2006-07 BUDGET & 2005-06 BUDGET COMPARISON

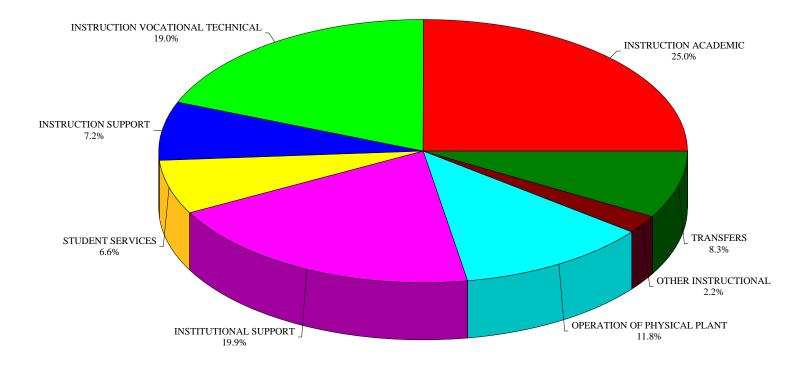
| REVENUE SOURCE | CARTHAGE CAMPUS | MARSHALL CENTER | SHELBY CENTER | 2006-07 BUDGET | 2005-06 BUDGET |
|---|--|--------------------|----------------------|--|--|
| TUITION & FEES LOCAL TAXES | \$2,705,590 4,100,050 | \$70,575 | \$346,630 | \$3,122,795 4,100,050 | \$2,915,000 3,382,370 |
| STATE APPROPRIATIONS (ALLOCATED) INTEREST INCOME TRANSFERS FROM UNEXPENDED RESERVES | 2,854,533 220,000 (137,630) | 74,460 | 365,711 | 3,294,704 220,000 (137,630) | 3,294,704 116,000 193,886 |
| OTHER REVENUES | 271,100 | 33,400 | 51,500 | 356,000 | 357,226 |
| TOTAL REVENUE | \$10,013,643 | \$178,435 | \$763,841 | \$10,955,919 | \$10,259,186 |
| EXPENDITURES | | | | | |
| INSTRUCTION ACADEMIC INSTRUCTION VOCATIONAL TECHNICAL INSTRUCTIONAL SUPPORT STUDENT SERVICES | \$2,337,008 1,681,098 789,537 726,311 | \$113,895 | \$287,374 395,435 | \$2,738,277 2,076,533 789,537 726,311 | \$2,483,493 2,113,044 762,936 694,551 |

| STUDENT SERVICES | /20,311 | | | /20,311 | 694,551 |
|----------------------------------|--------------|-----------|-----------|--------------|--------------|
| INSTITUTIONAL SUPPORT | 2,184,134 | | | 2,184,134 | 2,157,103 |
| OPERATION OF PHYSICAL PLANT | 1,243,396 | 3,100 | 42,819 | 1,289,315 | 1,168,660 |
| WORKFORCE EDUCATION / OTHER | 204,195 | 7,180 | 31,388 | 242,763 | 162,879 |
| TRANSFERS TO UNEXPENDED RESERVES | 363,345 | | | 363,345 | 187,370 |
| TRANSFERS TO OTHER FUNDS | 545,704 | | | 545,704 | 529,150 |
| | | | | | |
| TOTAL EXPENDITURES | \$10,074,728 | \$124,175 | \$757,016 | \$10,955,919 | \$10,259,186 |



Page 3

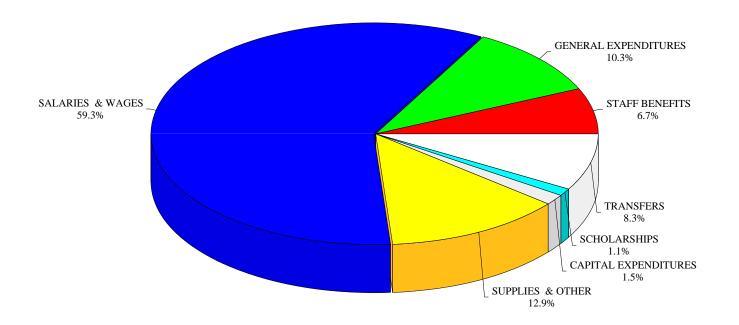
Expenditures By Function





Current Unrestricted Fund

Expenditures By Major Object



Page 5

PANOLA COLLEGE CURRENT UNRESTRICTED FUND EXPENDITURES EXPENDITURE FUNCTIONAL BUDGET

2006-07

| EXPENDITURES | CARTHAGE CAMPUS | MARSHALL CENTER | SHELBY CENTER | TOTAL 2006-07 |
|------------------------------|--------------------|--------------------|--|------------------|
| ACADEMIC INSTRUCTION: | | | | |
| INSTRUCTIONAL ADMINISTRATION | \$167,437 | \$33,875 | \$144,237 | \$345,549 |
| BIOLOGY | 321,362 | 400,070 | <i>•••••••••••••••••••••••••••••••••••••</i> | 321,362 |
| PHYSICS/CHEMISTRY | 78,126 | | | 78,126 |
| PHYSICAL EDUCATION | 199,526 | | | 199,526 |
| VOCAL MUSIC | 94,626 | | | 94,626 |
| INSTRUMENTAL MUSIC | 136,470 | | | 136,470 |
| SPEECH | 95,575 | | | 95,575 |
| DRAMA | 90,530 | | | 90,530 |
| ART | 73,097 | | | 73,097 |
| SPANISH | 50,607 | | | 50,607 |
| ENGLISH | 248,417 | | | 248,417 |
| EDUCATION | 40,513 | | | 40,513 |
| JOURNALISM | 44,352 | | | 44,352 |
| MATHEMATICS | 242,353 | | | 242,353 |
| POLITICAL SCIENCE | 121,911 | | | 121,911 |
| HISTORY | 63,623 | | | 63,623 |
| BUSINESS | 71,179 | | | 71,179 |
| PSYCHOLOGY | 63,938 | | | 63,938 |
| DEVELOPMENTAL SKILLS | 133,366 | | | 133,366 |
| ACADEMIC RELATED | | 80,020 | 143,137 | 223,157 |
| TOTAL ACADEMIC INSTRUCTION | 2,337,008 | 113,895 | 287,374 | 2,738,277 |
| OTHER INSTRUCTION | | | | |
| WORKFORCE EDUCATION | 140,847 | 7,180 | 13,957 | 161,984 |
| EMT PROGRAM | 63,348 | | | 63,348 |
| OIL & GAS TECHNOLOGY | | | 17,431 | 17,431 |
| TOTAL OTHER INSTRUCTION | 204,195 | 7,180 | 31,388 | 242,763 |

PAGE 6

PANOLA COLLEGE CURRENT UNRESTRICTED FUND EXPENDITURES EXPENDITURE FUNCTIONAL BUDGET

2006-07

| EXPENDITURES | CARTHAGE CAMPUS | MARSHALL CENTER | SHELBY CENTER | TOTAL 2006-07 |
|--|--------------------|--------------------|------------------|------------------|
| VOCATIONAL TECHNICAL INSTRUCTION: | | | | |
| AGRICULTURE | 7,779 | | | 7,779 |
| OFFICE SYSTEMS TECHNOLOGY | 121,592 | | | 121,592 |
| COMPUTER INFORMATION SYSTEMS | 209,110 | | | 209,110 |
| WELDING | 85,488 | | | 85,488 |
| COSMETOLOGY | 109,633 | | 76,176 | 185,809 |
| OCCUPATIONAL THERAPY ASSISTING | 182.270 | | , | 182,270 |
| HEALTH INFORMATION TECHNOLOGY | 118,364 | | | 118,364 |
| ASSOC. DEGREE NURSING | 658,017 | | | 658,017 |
| VOCATIONAL NURSING | 188,845 | | 225,144 | 413,989 |
| ENVIRONMENTAL TECHNOLOGY | , | | 5,250 | 5,250 |
| INDUSTRIAL TECHNOLOGY | | | 88,865 | 88,865 |
| TOTAL VOCATIONAL TECHNICAL INSTRUCTION | 1,681,098 | 0 | 395,435 | 2,076,533 |
| INSTRUCTIONAL SUPPORT: | | | | |
| LIBRARY | 392,062 | | | 392,062 |
| DISTANCE LEARNING | 209,653 | | | 209,653 |
| COMPUTER SERVICES | 187,822 | | | 187,822 |
| TOTAL INSTRUCTIONAL SUPPORT | 789,537 | 0 | 0 | 789,537 |
| INSTITUTIONAL SUPPORT: | | | | |
| GOVERNING BOARD OF TRUSTEES | 48,148 | | | 48,148 |
| PRESIDENT'S OFFICE | 219,452 | | | 219,452 |
| BUSINESS & FISCAL MANAGEMENT | 380,146 | | | 380,146 |
| COLLEGE RELATIONS/SERVICES | 190,456 | | | 190,456 |
| GRANTS | 51,970 | | | 51,970 |
| GENERAL INSTITUTIONAL | 1,137,710 | | | 1,137,710 |
| CAMPUS SECURITY | 97,887 | | | 97,887 |
| STAFF BENEFITS | 43,352 | | | 43,352 |
| INSTITUTIONAL RESEARCH | 8,713 | | | 8,713 |
| INSTITUTIONAL EFFECTIVENESS / SACS | 6,300 | | | 6,300 |
| TOTAL INSTITUTIONAL SUPPORT | 2,184,134 | 0 | 0 | 2,184,134 |

| | CARTHAGE | MARSHALL | SHELBY | TOTAL |
|-------------------------------------|-----------|----------|---------|------------|
| EXPENDITURES | CAMPUS | CENTER | CENTER | 2006-07 |
| STUDENT SERVICES: | | | | |
| STUDENT SERVICES ADMINISTRATION | 199,970 | | | 199,970 |
| ADMISSIONS & REGISTRAR | 175,428 | | | 175,428 |
| STUDENT ACTIVITIES | 59,754 | | | 59,754 |
| STUDENT SENATE | 4,100 | | | 4,100 |
| FINANCIAL AID | 111,536 | | | 111,536 |
| GUIDANCE & COUNSELING | 85,636 | | | 85,636 |
| TESTING | 87,595 | | | 87,595 |
| HONORS PROGRAM | 2,292 | | | 2,292 |
| TOTAL STUDENT SERVICES | 726,311 | | | 726,311 |
| PHYSICAL PLANT: | | | | |
| GENERAL SERVICES | 943,846 | 0 | 0 | 943,846 |
| UTILITIES | 299,550 | 3,100 | 42,819 | 345,469 |
| TOTAL PHYSICAL PLANT | 1,243,396 | 3,100 | 42,819 | 1,289,315 |
| TOTAL EXPENDITURES BEFORE TRANSFERS | | | | |
| AND OTHER USES | 9,165,679 | 124,175 | 757,016 | 10,046,870 |
| TRANSFERS | | | | |
| TRANSFER TO AUXILIARY | 239,696 | | | 239,696 |
| TRANSFER TO UNEXPENDED PLANT | 363,345 | | | 363,345 |
| TRANSFER TO GENERAL SCHOLARSHIPS | 306,008 | | | 306,008 |
| TOTAL TRANSFERS | 909,049 | 0 | 0 | 909,049 |

| TOTAL EXPENDITURES AND TRANSFERS | \$10,074,728 | \$124,175 | \$757,016 | \$10,955,919 | |
|----------------------------------|--------------|-----------|-----------|--------------|--|
| | | | | | |

| FUNCTION | SALARIES | STAFF BENEFITS | GENERAL EXPENSES | SUPPLIES | EQUIPMENT | SCHOLAR- SHIPS | TRAVEL | TOTAL WITHOUT SALARIES | TOTAL BUDGET 2006-07 |
|----------------------------|-----------|-------------------|---------------------|----------|-----------|-------------------|---------|------------------------------|----------------------------|
| TUNCTION | SALARIES | DENEITIS | EAI ENSES | SULLES | EQUITMENT | 51115 | IKAVEL | SALAKILS | 2000-07 |
| CARTHAGE CAMPUS | | | | | | | | | |
| ACADEMIC INSTRUCTION: | | | | | | | | | |
| ACADEMIC ADMINISTRATION | \$126,284 | \$13,528 | \$22,825 | \$1,800 | \$\$ | | \$3,000 | \$41,153 | \$167,437 |
| BIOLOGY | 263,994 | 28,768 | 5,635 | 14,875 | 3,800 | | 4,290 | 57,368 | 321,362 |
| PHYSICS/CHEMISTRY | 57,729 | 6,332 | 1,820 | 9,545 | | | 2,700 | 20,397 | 78,126 |
| PHYSICAL EDUCATION | 162,287 | 14,939 | 850 | 12,300 | 8,550 | | 600 | 37,239 | 199,526 |
| VOCAL MUSIC | 52,492 | 4,599 | 1,435 | 7,925 | 1,200 | 23,170 | 3,805 | 42,134 | 94,626 |
| INSTRUMENTAL MUSIC | 83,196 | 8,739 | 635 | 8,800 | 4,500 | 25,000 | 5,600 | 53,274 | 136,470 |
| SPEECH | 67,004 | 5,996 | 975 | 1,025 | | 12,175 | 8,400 | 28,571 | 95,575 |
| DRAMA | 56,900 | 5,192 | 2,100 | 10,000 | | 10,000 | 6,338 | 33,630 | 90,530 |
| ART | 62,001 | 6,697 | 860 | 2,699 | | 440 | 400 | 11,096 | 73,097 |
| SPANISH | 44,517 | 5,015 | 425 | 300 | | | 350 | 6,090 | 50,607 |
| ENGLISH | 215,121 | 25,376 | 2,970 | 3,350 | 800 | | 800 | 33,296 | 248,417 |
| EDUCATION | 36,059 | 2,889 | 1,015 | 350 | | | 200 | 4,454 | 40,513 |
| JOURNALISM | 29,347 | 2,745 | 610 | 6,050 | | 3,700 | 1,900 | 15,005 | 44,352 |
| MATHEMATICS | 214,391 | 21,762 | 2,450 | 2,350 | | | 1,400 | 27,962 | 242,353 |
| POLITICAL SCIENCE | 109,899 | 9,591 | 671 | 350 | | | 1,400 | 12,012 | 121,911 |
| HISTORY | 53,980 | 4,718 | 1,635 | 1,250 | | | 2,040 | 9,643 | 63,623 |
| BUSINESS | 62,626 | 6,878 | 745 | 50 | | | 880 | 8,553 | 71,179 |
| PSYCHOLOGY | 57,201 | 4,977 | 1,160 | 300 | | | 300 | 6,737 | 63,938 |
| DEVELOPMENTAL SKILLS | 118,597 | 11,779 | 1,190 | 1,200 | | | 600 | 14,769 | 133,366 |
| TOTAL ACADEMIC INSTRUCTION | 1,873,625 | 190,520 | 50,006 | 84,519 | 18,850 | 74,485 | 45,003 | 463,383 | 2,337,008 |

| | | | | | | | | TOTAL | TOTAL |
|--------------------------------|-----------|----------|----------|------------|-----------|----------|--------|----------|-----------|
| FINOTION | | STAFF | GENERAL | CLIDDI IEC | FOURDMENT | SCHOLAR- | | WITHOUT | BUDGET |
| FUNCTION | SALARIES | BENEFITS | EXPENSES | SUPPLIES | EQUIPMENT | SHIPS | TRAVEL | SALARIES | 2006-07 |
| CARTHAGE CAMPUS | | | | | | | | | |
| VOCATIONAL INSTRUCTION: | | | | | | | | | |
| AGRICULTURE | 6,462 | 517 | 50 | 450 | | | 300 | 1,317 | 7,779 |
| OFFICE SYSTEMS TECHNOLOGY | 104,243 | 12,109 | 640 | 3,600 | | | 1,000 | 17,349 | 121,592 |
| COMPUTER INFORMATION SYSTEMS | 181,052 | 20,508 | 1,150 | 5,000 | | | 1,400 | 28,058 | 209,110 |
| WELDING | 63,549 | 7,189 | 1,350 | 13,000 | | | 400 | 21,939 | 85,488 |
| COSMETOLOGY | 84,900 | 9,433 | 2,225 | 10,775 | 800 | | 1,500 | 24,733 | 109,633 |
| OCCUPATIONAL THERAPY ASSISTING | 153,703 | 16,277 | 4,990 | 4,750 | | | 2,550 | 28,567 | 182,270 |
| HEALTH INFORMATION TECHNOLOGY | 97,189 | 8,905 | 3,310 | 6,210 | | | 2,750 | 21,175 | 118,364 |
| ASSOC. DEGREE NURSING | 572,568 | 53,325 | 8,290 | 3,700 | 1,800 | | 18,334 | 85,449 | 658,017 |
| VOCATIONAL NURSING | 156,287 | 20,133 | 3,525 | 3,200 | | | 5,700 | 32,558 | 188,845 |
| TOTAL VOCATIONAL INSTRUCTION | 1,419,953 | 148,396 | 25,530 | 50,685 | 2,600 | 0 | 33,934 | 261,145 | 1,681,098 |
| INSTRUCTIONAL SUPPORT: | | | | | | | | | |
| LIBRARY | 246,814 | 22,149 | 4,277 | 57,920 | 58,600 | | 2,302 | 145,248 | 392,062 |
| DISTANCE LEARNING | 161,032 | 14,219 | 5,502 | 24,300 | 1,600 | | 3,000 | 48,621 | 209,653 |
| COMPUTER SERVICES | 165,615 | 13,062 | 2,345 | 2,900 | 1,200 | | 2,700 | 22,207 | 187,822 |
| TOTAL INSTRUCTIONAL SUPPORT | 573,461 | 49,430 | 12,124 | 85,120 | 61,400 | 0 | 8,002 | 216,076 | 789,537 |
| OTHER INSTRUCTIONAL: | | | | | | | | | |
| WORKFORCE EDUCATION | 85,514 | 8,841 | 21,392 | 17,100 | | | 8,000 | 55,333 | 140,847 |
| EMT PROGRAM | 48,407 | 9,441 | 2,100 | 0 | 1,000 | | 2,400 | 14,941 | 63,348 |
| TOTAL OTHER INSTRUCTION | 133,921 | 18,282 | 23,492 | 17,100 | 1,000 | 0 | 10,400 | 70,274 | 204,195 |

| | | | | | | | | TOTAL | TOTAL |
|------------------------------------|----------|----------|----------|-------------------|-----------|----------|--------|-----------|-----------|
| | | STAFF | GENERAL | | | SCHOLAR- | | WITHOUT | BUDGET |
| FUNCTION | SALARIES | BENEFITS | EXPENSES | PENSES SUPPLIES E | EQUIPMENT | SHIPS | TRAVEL | SALARIES | 2006-07 |
| CARTHAGE CAMPUS | | | | | | | | | |
| INSTITUTIONAL SUPPORT: | | | | | | | | | |
| GOVERNING BOARD OF TRUSTEES | | 38,948 | 1,800 | 3,900 | | | 3,500 | 48,148 | 48,148 |
| PRESIDENT'S OFFICE | 181,945 | 21,747 | 3,535 | 4,225 | | | 8,000 | 37,507 | 219,452 |
| BUSINESS & FISCAL MANAGEMENT | 320,728 | 30,248 | 13,645 | 7,150 | 2,000 | | 6,375 | 59,418 | 380,146 |
| COLLEGE RELATIONS/SERVICES | 90,333 | 8,340 | 86,958 | 2,700 | | | 2,125 | 100,123 | 190,456 |
| GRANTS WRITER | 43,792 | 3,903 | 375 | 400 | | | 3,500 | 8,178 | 51,970 |
| GENERAL INSTITUTIONAL | 52,426 | 4,929 | 253,600 | 784,755 | | 42,000 | 0 | 1,085,284 | 1,137,710 |
| CAMPUS SECURITY | 83,268 | 7,584 | 2,085 | 1,550 | 2,000 | | 1,400 | 14,619 | 97,887 |
| STAFF BENEFITS | | 43,352 | | | | | 0 | 43,352 | 43,352 |
| INSTITUTIONAL RESEARCH | 6,300 | 498 | 365 | 700 | | | 850 | 2,413 | 8,713 |
| INSTITUTIONAL EFFECTIVENESS / SACS | | | 300 | | | | 6,000 | 6,300 | 6,300 |
| TOTAL INSTITUTIONAL SUPPORT | 778,792 | 159,549 | 362,663 | 805,380 | 4,000 | 42,000 | 31,750 | 1,405,342 | 2,184,134 |
| STUDENT SERVICES: | | | | | | | | | |
| STUDENT SERVICE ADMINISTRATION | 152,033 | 13,777 | 17,910 | 7,250 | | | 9,000 | 47,937 | 199,970 |
| ADMISSIONS & REGISTRAR | 135,956 | 12,697 | 20,675 | 4,100 | | | 2,000 | 39,472 | 175,428 |
| STUDENT ACTIVITIES | 36,720 | 3,634 | 16,950 | 950 | | | 1,500 | 23,034 | 59,754 |
| STUDENT SENATE | | | 225 | 75 | | | 3,800 | 4,100 | 4,100 |
| FINANCIAL AID | 95,497 | 8,939 | 3,600 | 1,200 | 800 | | 1,500 | 16,039 | 111,536 |
| GUIDANCE & COUNSELING | 76,115 | 6,621 | 550 | 850 | | | 1,500 | 9,521 | 85,636 |
| TESTING | 56,414 | 5,131 | 1,000 | 21,050 | | | 4,000 | 31,181 | 87,595 |
| HONORS PROGRAM | | | 105 | 300 | | | 1,887 | 2,292 | 2,292 |
| TOTAL STUDENT SERVICES | 552,735 | 50,799 | 61,015 | 35,775 | 800 | 0 | 25,187 | 173,576 | 726,311 |

| FUNCTION | SALARIES | STAFF BENEFITS | GENERAL EXPENSES | SUPPLIES | EQUIPMENT | SCHOLAR- SHIPS | TRAVEL | WITHOUT SALARIES | BUDGET 2006-07 |
|---|----------------|-------------------|---------------------|--------------|-----------|-------------------|------------|---------------------|-------------------|
| CARTHAGE CAMPUS | | | | | | | | | |
| PHYSICAL PLANT | | | | | | | | | |
| GENERAL SERVICES | 513,051 | 58,416 | 9,725 | 288,335 | 71,419 | | 2,900 | 430,795 | 943,846 |
| UTILITIES | | | 299,550 | | | | | 299,550 | 299,550 |
| TOTAL PHYSICAL PLANT | 513,051 | 58,416 | 309,275 | 288,335 | 71,419 | 0 | 2,900 | 730,345 | 1,243,396 |
| TRANSFERS | | | | | | | | | |
| TRANSFER TO AUXILIARY | | | 239,696 | | | | | 239,696 | 239,696 |
| TRANSFER TO UNEXPENDED PLANT - LIBRARY | | | 363,345 | | | | | 363,345 | 363,345 |
| TRANSFER TO GENERAL SCHOLARSHIPS | | | 306,008 | | | | | 306,008 | 306,008 |
| TOTAL TRANSFERS | 0 | 0 | 909,049 | 0 | 0 | 0 | 0 | 909,049 | 909,049 |
| TOTAL CARTHAGE CAMPUS | 5,845,538 | 675,392 | 1,753,154 | 1,366,914 | 160,069 | 116,485 | 157,176 | 4,229,190 | 10,074,728 |
| MARSHALL CENTER | | | | | | | | | |
| MARSHALL MALL CENTER | 87,667 | 8,210 | 6,700 | 6,150 | 1,600 | | 6,668 | 29,328 | 116,995 |
| WORKFORCE EDUCATION | 4,800 | 680 | 1,500 | 200 | | | 0 | 2,380 | 7,180 |
| MARSHALL CENTER | 92,467 | 8,890 | 8,200 | 6,350 | 1,600 | 0 | 6,668 | 31,708 | 124,175 |
| SHELBY CENTER | | | | | | | | | |
| SHELBY COLLEGE CENTER | 227,128 | 19,907 | 54,334 | 8,150 | 2,000 | | 18,674 | 103,065 | 330,193 |
| COSMETOLOGY | 60,225 | 6,926 | 950 | 7,175 | | | 900 | 15,951 | 76,176 |
| VOCATIONAL NURSING | 192,181 | 18,538 | 3,525 | 3,200 | | | 7,700 | 32,963 | 225,144 |
| ENVIRONMENTAL TECHNOLOGY | 1,575 | 125 | 900 | 500 | , | | 1,150 | 3,675 | 5,250 |
| INDUSTRIAL TECHNOLOGY | 61,277 | 4,908 | 2,800 | 15,180 | | | 4,700 | 27,588 | 88,865 |
| WORKFORCE EDUCATION OIL & GAS TECHNOLOGY | 5,000 6,000 | 557 481 | 8,100 1,350 | 300 5,000 | | | 0 3,600 | 8,957 11,431 | 13,957 17,431 |
| | 0,000 | 401 | 1,550 | 5,000 | 1,000 | | 5,000 | 11,451 | 17,431 |
| SHELBY COLLEGE CENTER | 553,386 | 51,442 | 71,959 | 39,505 | 4,000 | 0 | 36,724 | 203,630 | 757,016 |
| | | | | | | | | | |
| GRAND TOTAL ALL LOCATIONS | \$6,491,391 | \$735,724 | \$1,833,313 | \$1,412,769 | \$165,669 | \$116,485 | \$200,568 | \$4,464,528 | \$10,955,919 |

PANOLA COLLEGE AUXILIARY FUNDS 2006-07 BUDGET & 2005-06 BUDGET COMPARISON

| | 2006-07 | 2005-06 |
|--------------------------------|-------------|-------------|
| REVENUE SOURCE | BUDGET | BUDGET |
| COLLEGE STORE SALES | \$835,000 | \$837,000 |
| FOOD SERVICE | 343,000 | 306,000 |
| HOUSING | 355,000 | 354,000 |
| INTEREST INCOME | 4,000 | 3,000 |
| MISCELLANEOUS | 14,000 | 14,000 |
| TRANSFERS IN FROM UNRESTRICTED | 239,696 | 249,973 |
| TOTAL REVENUE | \$1,790,696 | \$1,763,973 |
| EXPENDITURES | | |
| COLLEGE STORE | \$783,088 | \$775,658 |
| FOOD SERVICE | 376,000 | 369,980 |
| ATHLETICS | 607,465 | 590,665 |
| HOUSING | 24,143 | 27,670 |
| TOTAL EXPENDITURES | \$1,790,696 | \$1,763,973 |

PANOLA COLLEGE AUXILIARY FUND EXPENDITURES OBJECT BUDGET 2006-07

| | | | | | | | | TOTAL | TOTAL |
|-----------------------|-----------|----------|-----------|-------------|-----------|-----------|----------|-------------|-------------|
| | | STAFF | GENERAL | | | SCHOLAR- | | WITHOUT | BUDGET |
| FUNCTION | SALARIES | BENEFITS | EXPENSES | SUPPLIES | EQUIPMENT | SHIPS | TRAVEL | SALARIES | 2006-07 |
| | | | | | | | | | |
| ATHLETICS | | | | | | | | | |
| MEN'S BASKETBALL | \$28,282 | \$5,118 | \$16,816 | \$17,485 | \$0 | \$44,640 | \$5,400 | \$89,459 | \$117,741 |
| MEN'S BASEBALL | 30,221 | 5,457 | 25,434 | 22,250 | 0 | 66,960 | 6,400 | 126,501 | 156,722 |
| WOMEN'S BASKETBALL | 32,811 | 5,753 | 19,136 | 16,700 | 0 | 44,640 | 5,400 | 91,629 | 124,440 |
| ATHLETIC DIRECTOR | 21,102 | 2,394 | 17,934 | 200 | 0 | 0 | 150 | 20,678 | 41,780 |
| RODEO TEAM | 15,000 | 1,201 | 12,780 | 13,600 | 0 | 21,360 | 1,500 | 50,441 | 65,441 |
| VOLLEYBALL | 27,360 | 3,230 | 13,976 | 13,015 | 0 | 39,060 | 4,700 | 73,981 | 101,341 |
| TOTAL ATHLETICS | 154,776 | 23,153 | 106,076 | 83,250 | 0 | 216,660 | 23,550 | 452,689 | 607,465 |
| COLLEGE STORE | 29,410 | 9,793 | 8,245 | 735,340 | 0 | 0 | 300 | 753,678 | 783,088 |
| FOOD SERVICE | 0 | 0 | 0 | 376,000 | 0 | 0 | 0 | 376,000 | 376,000 |
| FORESTRY DORM | 2,898 | 666 | 331 | 2,600 | 1,000 | 0 | 0 | 4,597 | 7,495 |
| MEN'S DORM | 0 | 0 | 2,650 | 2,200 | 0 | 0 | 0 | 4,850 | 4,850 |
| WOMEN'S DORM | 1,875 | 570 | 3,453 | 3,900 | 2,000 | 0 | 0 | 9,923 | 11,798 |
| TOTAL AUXILIARY FUNDS | \$188,959 | \$34,182 | \$120,755 | \$1,203,290 | \$3,000 | \$216,660 | \$23,850 | \$1,601,737 | \$1,790,696 |

PANOLA COLLEGE CURRENT RESTRICTED FUND REVENUES 2006-07 BUDGET

| | TOTAL 2006-07 |
|--|------------------|
| LOCAL SOURCES | |
| TRANSFERS IN FROM UNRESTRICTED FUND | \$306,008 |
| INTEREST/ROYALTY INCOME | 32,000 |
| TOTAL LOCAL SOURCES | 338,008 |
| STATE SOURCES: | |
| CARL PERKINS GRANT | 192,976 |
| ADULT BASIC EDUCATION GRANTS | 28,469 |
| NURSING INNOVATION GRANT | 68,500 |
| TOTAL STATE SOURCES | 221,445 |
| FEDERAL SOURCES: | |
| PELL AWARDS | 1,700,000 |
| SEOG AWARDS | 105,518 |
| CWS AWARDS | 95,940 |
| HRSA NURSING SCHOLARSHIPS | 24,000 |
| SELF SUFFICIENCY FUND GRANT | 140,000 |
| ADULT BASIC EDUCATION GRANTS | 134,550 |
| TOTAL FEDERAL SOURCES | 2,200,008 |
| TOTAL CURRENT RESTRICTED FUND REVENUES | \$2,759,461 |

PANOLA COLLEGE CURRENT RESTRICTED FUND EXPENDITURES 2006-07 BUDGET

| 2006-07 BUDGET | TOTAL |
|--|-------------|
| | 2006-07 |
| LOCAL SOURCES | |
| TUITION & FEE SCHOLARSHIPS | \$338,008 |
| TOTAL LOCAL SOURCES | 338,008 |
| | |
| STATE SOURCES: | |
| CARL PERKINS GRANT | 192,976 |
| ADULT BASIC EDUCATION GRANTS | 28,469 |
| TANF LITERACY GRANT | 68,500 |
| TOTAL STATE SOURCES | 221,445 |
| FEDERAL SOURCES: | |
| PELL AWARDS | 1,700,000 |
| SEOG AWARDS | 105,518 |
| CWS AWARDS | 95,940 |
| HRSA NURSING SCHOLARSHIPS | 24,000 |
| SELF SUFFICIENCY FUND GRANT | 140,000 |
| ADULT BASIC EDUCATION GRANTS | 134,550 |
| TOTAL FEDERAL SOURCES | 2,200,008 |
| TOTAL CURRENT RESTRICTED FUND EXPENDITURES | \$2,759,461 |

| PANOLA COLLEGE UNEXPENDED PLANT FUND 2006-07 BUDGET | TOTAL 2006-07 |
|---|----------------------|
| REVENUES | |
| RESERVE FOR LIBRARY INTEREST EARNINGS | \$363,345 60,000 |
| TOTAL RESOURCES | \$423,345 |
| EXPENDITURES | |
| TOTAL EXPENDITURES | \$0 |
| OTHER USES | |
| TRANSFER LOAN PAYMENT ON CONSTRUCTION (PRINCIPAL AND INTEREST) TRANSFER TO CONSTRUCTION FUND PLANT REPAIRS TRANSFERS TO CURRENT UNRESTRICTED FUND | 675,000 (137,630) |
| TOTAL OTHER USES | \$537,370 |
| TOTAL EXPENDITURES AND OTHER USES | \$537,370 |
| ACCUMULATION (USE) OF CASH RESERVES | (\$114,025) |

| PANOLA COLLEGE CONSTRUCTION FUND 2006-07 BUDGET REVENUES | TOTAL 2006-07 |
|---|------------------|
| TRANSFERS FROM UNEXPENDED PLANT FUND | \$675,000 |
| TOTAL REVENUES | \$675,000 |
| EXPENDITURES | |
| PLANT MAINTENANCE | \$675,000 |
| TOTAL EXPENDITURES | \$675,000 |